



Enclosure pictured may include optional accessories

SOUND ATTENUATED LEVEL 2 ENCLOSURES

24 - 220 kVA Range

These sound attenuated Level 2, factory installed enclosures incorporate internally mounted critical level silencers, designed for safety and aesthetic value on an integral fuel tank base. Extremely durable, the enclosures are designed to resist corrosion and handling damage.

The enclosures are the result of continuing research and development by our specialist acoustic engineers. These enclosures reduce sound levels to comply with the stage 2 levels of the European Community Directive 2000/14/ EC which became effective 3 January 2006.

FEATURES

DURABLE AND ROBUST CONSTRUCTION

- Manufactured from galvanised steel
- Advanced powder coating paint finish
- Single piece main roof
- Baseframe extends beyond enclosure protecting against handling damage
- Minimal external fixings exposed to environment
- Zinc plated fasteners
- Corner posts and air handling units manufactured from high grade composite material

EXCELLENT SERVICE AND MAINTENANCE ACCESS

- Side hinged doors on both sides of the enclosure incorporating lift-off hinges at 45 degrees
- Radiator fill via removable, flush mounted rain cap fitted with compression seal
- Lube oil cooling water drains piped to baseframe side rail, on exterior
- Removable end panels allow access to radiator, exhaust outlet and alternator rear
- Doors positioned for optimum access of frequently service items

SECURITY AND SAFETY

- Secure, lockable doors prevent unauthorised access to control panel, fuel fill and battery
- Emergency stop button mounted on exterior, convenient to control panel
- Cooling fan and battery charging alternator fully guarded

TRANSPORTABILITY

- Tested and certified single point lifting facility
- Lifting and drag points on baseframe facilitating handling from both sides



SOUND PRESSURE LEVELS (dBA)

Generator Set Model Three Phase			50 Hz					60 Hz							
		LWA	15 m		7	7 m		1 m		15 m		7 m		1 m	
			75% Load	100% Load											
DESSEO	Prime	94	60.5	61.8	66.5	67.8	76.3	78.4	60.6	62.7	66.6	68.7	77.6	79.9	
DE33E0	Standby	94	60.9	62.4	66.9	68.4	76.9	79.4	61.2	63.8	67.2	69.8	78.2	81.1	
DE0050	Prime	94	59.4	61.3	65.4	67.3	76.5	78.6	-	-	-	-	-	-	
DE33E3	Standby	94	60.0	62.1	66.0	68.1	77.1	79.6	-	-	-	-	-	-	
DEFOE	Prime	93	56.7	57.7	62.7	63.7	76.7	77.9	59.7	60.8	65.7	66.8	79.5	80.8	
DE50E0	Standby	93	56.9	58.2	62.9	64.2	77.0	78.5	60.1	61.5	66.1	67.5	80.0	81.6	
DEFOES	Prime	93	55.7	56.4	61.7	62.4	75.3	75.5	-	-	-	-	-	-	
DE50E2	Standby	93	55.9	56.7	61.9	62.7	75.4	75.6	-	-	-	-	-	-	
DE55E0	Prime	93	56.9	58.2	62.9	64.2	77.0	78.5	60.1	61.5	66.1	67.5	80.0	81.6	
	Standby	93	57.3	58.9	63.3	64.9	77.4	79.2	60.5	62.2	66.5	68.2	80.5	82.4	
DE55E2	Prime	93	56.2	56.5	62.2	62.5	75.3	75.5	-	-	-	-	-	-	
	Standby	93	56.3	56.7	62.3	62.7	75.3	75.6	-	-	-	-	-	-	
DE65E0	Prime	93	57.6	59.4	63.6	65.4	77.8	79.7	61.0	63.0	67.0	69.0	81.0	83.3	
	Standby	93	58.1	60.5	64.1	66.5	78.3	80.8	61.5	63.8	67.5	69.8	81.6	84.2	
DEGEE	Prime	93	57.7	58.5	63.7	64.5	75.8	77.1		-		-	-	-	
DE65E3	Standby	93	57.9	58.9	63.9	64.9	76.2	77.8		-		-		-	
DE88E0	Prime	93	57.7	59.1	63.7	65.1	76.0	77.0	60.6	61.2	66.6	67.2	79.0	79.5	
DEOOEU	Standby	93	58.1	59.8	64.1	65.8	76.2	77.4	60.8	61.5	66.8	67.5	79.2	79.6	
DE88E3	Prime	97	61.3	61.4	67.3	67.4	80.1	80.2	-	ı	-	ı	-	-	
DEOOES	Standby	97	61.3	61.5	67.3	67.5	80.2	80.3	-	-		-	-	-	
DE110E2	Prime	97	62.4	63.1	68.4	69.1	80.4	81.0	65.2	65.4	71.2	71.4	84.4	84.6	
DETTOEZ	Standby	97	62.6	63.5	68.6	69.5	80.6	81.3	65.2	65.5	71.2	71.5	84.5	84.7	
DE110E3	Prime	97	61.4	61.6	67.4	67.6	80.2	80.3	-	-	-	-	-	-	
DETTOES	Standby	97	61.5	61.7	67.5	67.7	80.2	80.4	ı	ı	ı	ı	-	-	
DE165E0	Prime	-	58.5	58.9	64.5	64.9	78	78.2	61.3	61.9	67.3	67.9	82.1	82.4	
	Standby	-	58.6	59.1	64.6	65.1	78.1	78.3	61.5	62.1	67.5	68.1	82.2	82.7	
DE200E0	Prime	97	62.0	62.4	68.0	68.4	80.2	80.4	_	-	-	-	-	-	
DLZUULU	Standby	97	62.1	62.7	68.1	68.7	80.2	80.5	-	-	-	-	-	-	
DE220E0	Prime	97	62.3	63.5	68.3	69.5	80.0	80.7	-	-	-	-	-	-	
DE220E0	Standby	97	62.7	64.0	68.7	70.0	80.2	81.1		-	-	-	-	_	

Levels in accordance with European Noise Directive (2000/14/EC).

LEHE00788-00



SOUND PRESSURE LEVELS (dBA)

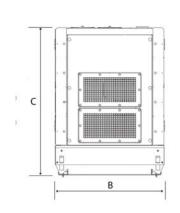
Generator Set Model Single Phase			50 Hz					60 Hz						
		LWA	15 m		7 m		1 m		15 m		7 m		1 m	
			75% Load	100% Load										
DESCENC	Prime	94	60.5	61.8	66.5	67.8	76.3	78.4	-	-	-	-	-	-
DE26E0S	Standby	94	60.9	62.4	66.9	68.4	76.9	79.4	-	-	-	-	-	-
DE26E3S	Prime	94	60.5	61.8	66.5	67.8	76.3	78.4	-	-	-	-	-	-
	Standby	94	60.9	62.4	66.9	68.4	76.9	79.4	-	-	-	-	-	-
DE40E2S	Prime	93	55.7	56.4	61.7	62.4	75.3	75.5	-	-	-	-	-	-
	Standby	93	55.9	56.7	61.9	62.7	75.4	75.6	-	-	-	-	-	-
5540500	Prime	93	56.7	57.7	62.7	63.7	76.7	77.9	59.7	60.8	65.7	66.8	79.5	80.8
DE40E0S	Standby	93	56.9	58.2	62.9	64.2	77.0	78.5	60.1	61.5	66.1	67.5	80.0	81.6
	Prime	93	58.1	59.1	64.1	65.1	76.6	77.3	61.1	62.1	67.1	68.1	78.9	80.0
DE50E0S	Standby	93	58.5	59.5	64.5	65.5	76.9	77.6	61.4	62.5	67.4	68.5	79.3	80.5
DEFFE	Prime	93	57.7	58.5	63.7	64.5	75.8	77.1	-	-	_	-	_	-
DE55E3S	Standby	93	57.9	58.9	63.9	64.9	76.2	77.8	-	-	-	-	-	-
DE90E2S	Prime	97	62.2	62.8	68.2	68.8	80.2	80.8	65.1	65.3	71.1	71.3	84.4	84.6
	Standby	97	62.4	63.1	68.4	69.1	80.4	81.0	65.2	65.4	71.2	71.4	84.4	84.6
DE90E3S	Prime	97	61.3	61.5	67.3	67.5	80.2	80.3	-	-	-	-	-	-
	Standby	97	61.4	61.6	67.4	67.6	80.2	80.3	-	-	-	-	-	-

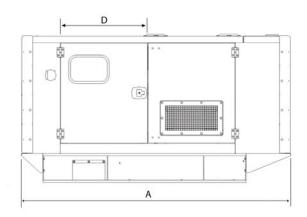
Levels in accordance with European Noise Directive (2000/14/EC)

LEHE00788-00 3



DIMENSIONS AND WEIGHTS





Generator Set Model Three Phase	A: mm (in)	B: mm (in)	C: mm (in)	D*: mm (in)	Fuel Capacity: I (US gal)	Weight: kg (lb)	
DE33E0	2120 (83.5)	970 (38.2)	1525 (60.0)	718 (28.3)	161 (43.0)	991 (2185)	
DE33E3	2120 (83.5)	970 (38.2)	1525 (60.0)	718 (28.3)	161 (43.0)	991 (2185)	
DE50E2	2300 (90.6)	1120 (44.1)	1525 (60.0)	795 (31.3)	219 (58.0)	1183 (2608)	
DE50E0	2300 (90.6)	1120 (44.1)	1525 (60.0)	795 (31.3)	219 (58.0)	1191 (2626)	
DE55E0	2300 (90.6)	1120 (44.1)	1525 (60.0)	795 (31.3)	219 (58.0)	1196 (2637)	
DE55E2	2300 (90.6)	1120 (44.1)	1525 (60.0)	795 (31.3)	219 (58.0)	1236 (2725)	
DE65E0	2300 (90.6)	1120 (44.1)	1525 (60.0)	795 (31.3)	219 (58.0)	1207 (2661)	
DE65E3	2300 (90.6)	1120 (44.1)	1525 (60.0)	795 (31.3)	219 (58.0)	1247 (2749)	
DE88E0	2300 (90.6)	1120 (44.1)	1525 (60.0)	795 (31.3)	219 (58.0)	1391 (3067)	
DE88E3	2770 (109.1)	1120 (44.1)	1525 (60.0)	899 (35.4)	250 (66.0)	1529 (3371)	
DE110E2	2770 (109.1)	1120 (44.1)	1525 (60.0)	899 (35.4)	250 (66.0)	1547 (3411)	
DE110E3	2770 (109.1)	1120 (44.1)	1525 (60.0)	899 (35.4)	250 (66.0)	1637 (3609)	
DE165E0	3520 (138.6)	1120 (44.1)	1815 (71.5)	1145 (45.1)	349 (92.2)	2016 (4445)	
DE200E0	3520 (138.6)	1320 (52.0)	1815 (71.5)	1080 (42.5)	418 (110.0)	2198 (4836)	
DE220E0	3520 (138.6)	1320 (52.0)	1815 (71.5)	1080 (42.5)	418 (110.0)	2238 (4934)	

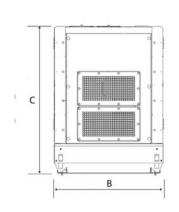
*Clearance required on both sides of set.

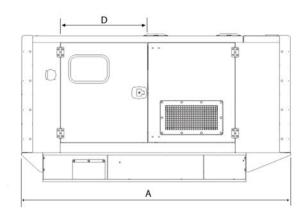
. Weight with lube oil and coolant, no fuel.

LEHE00788-00



DIMENSIONS AND WEIGHTS





Generator Set Model Single Phase	A: mm (in)	B: mm (in)	C: mm (in)	D*: mm (in)	Fuel Capacity: I (US gal)	Weight: kg (lb)
DE26E0S	2120 (83.5)	970 (38.2)	1525 (60.0)	718 (28.3)	161 (43.0)	991 (2185)
DE26E3S	2120 (83.5)	970 (38.2)	1525 (60.0)	718 (28.3)	161 (43.0)	991 (2185)
DE40E2S	2300 (90.6)	1120 (44.1)	1525 (60.0)	795 (31.3)	219 (58.0)	1199 (2643)
DE40E0S	2300 (90.6)	1120 (44.1)	1525 (60.0)	795 (31.3)	219 (58.0)	1247 (2749)
DE50E0S	2300 (90.6)	1120 (44.1)	1519 (59.8)	795 (31.3)	219 (58.0)	1315 (2899)
DE55E3S	2300 (90.6)	1120 (44.1)	1519 (59.8)	795 (31.3)	219 (58.0)	1355 (2987)
DE90E2S	2770 (109.1)	1120 (44.1)	1525 (60.0)	899 (35.4)	250 (66.0)	1613 (3556)
DE90E3S	2770 (109.1)	1120 (44.1)	1525 (60.0)	899 (35.4)	250 (66.0)	1653 (3644)

*Clearance required on both sides of set. Weight with lube oil and coolant, no fuel.